# POST SECONDARY APPLICATION

# PROCESS

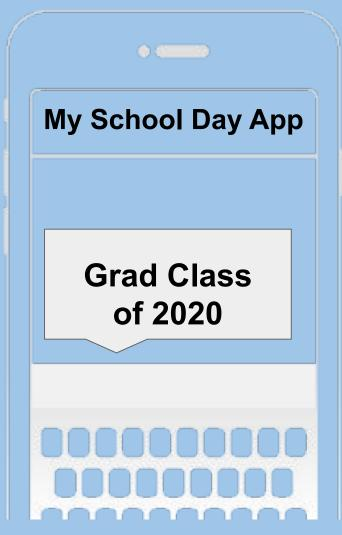


Now the REAL fun begins!

## WANT TO STAY CONNECTED TO DATES, NEWS, ETC? JOIN THE HT GRAD CHANNEL!

My School Day App Channel





#### APPLYING TO POST SECONDARY

This can be a stressful time and we are here to help!



If you need any assistance with your post secondary applications, please make an appt. and we can walk you through the process.

A-D: Ms. Latimer

E-K: Mrs. Castiglione

L-Q: Mr. MacPherson

R-Z / International Students: Ms. Waechter

### MYBLUEPRINT EXIT SURVEY (AVAILABLE IN DECEMBER)

 Log on to myBlueprint with your email from last year (unless you have already changed it – can update in your settings after logged in).

Will prompt you to start your Exit Survey (under 5 minutes to complete)

• Complete your Exit Survey - <u>Due with Graduation Package Deadline!</u>

#### Deadline: January 22nd, 2020

• Listen to announcements / Grad Channel for more details / info

#### COMPLETE YOUR GR. 12 EXIT PLANS WITH YOUR COUNSELOR!

- **Book your appointment** -Come to Guidance Office on your lunch, before/after school to book your appointment time.
- Meet with your counselor to complete your exit plan;
  - OSSD requirements 30 Credits (18 Compulsory and 12 Elective)
  - Community Hours Completed? Plan?
  - Literacy Test Completed? Enrolled in OLC401?
  - Plans for September 2020 College, University, Apprenticeship, Work, Thomas Merton, OYAP, Other... (Plan A, Plan B...Plan C)
  - Look at programs, requirements, additional requirements, websites.
  - Review your courses after reporting periods (%, U/M's, and C courses).

#### See you counselor if you need help/pathway changes/support!

### CONCENTRATED ONTARIO YOUTH APPRENTICESHIP (OYAP)

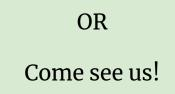
- Students will take a number of courses in a specialized area and complete a 2 credit co-op course. Participants will learn from a certified person for a specific number of hours.
- A typical apprentice completes their high school diploma, gets signed on as an apprentice, and goes to college to complete Levels 1, 2 and possibly 3 of their apprenticeship training. They will then need to complete between 6,000 10,000 hours working with a qualified person. This could cost several thousand dollars. However, students who participate in the Concentrated OYAP programs can access the same learning and training opportunities for a fraction of the cost (\$250), and in a shorter time period!
- OYAP students will often have the opportunity to complete Part 1 of their training and use the hours towards their apprenticeship.

### OYAP PROGRAMS AVAILABLE FOR STUDENTS:

- Auto Body Repair / Painting
- Brick Stone Masonry
- Carpentry
- Chef / Baker
- Child & Youth Worker / ECE
- Construction Craftworker
- Electrical
- Hairstylist
- Heating and Air Conditioning
- Precision Machining / Millwright
- Transportation
- Welder

#### For more info go to:

#### HT WEBSITE → STUDENT SERVICES → SPECIALTY PROGRAMS





### DUAL CREDIT PROGRAMS

- Earn 1 College Credit and 1 High School Credit while in High School
- FREE transportation to Sheridan Campus
- Course Options:
  - Animal Care
  - Intro to Trades
  - Electrical
  - Welding
  - Media Fundamentals & Sound Design
  - Art Fundamentals
  - Public Safety (Police Foundations)
- A GREAT opportunity to explore a program before you move on!
- Ask your Guidance Counselor for more info!



### THOMAS MERTON - ADULT & CONTINUING EDUCATION

#### • <u>Adult day classes</u>

- 6 week modules
- Mornings (8:20am-11:53pm) or Afternoons (12:25pm to 3:58pm)
- <u>Complete your Diploma</u>
  - Potential for 6 courses per semester/are you on track?!
- <u>Academic Upgrading</u>
  - English levels (College to University)
  - Grade 12 U/M courses (more, increase average)
- <u>Pathway and Destinations changes</u>
  - Program change, need compulsory courses
- <u>Ask your Guidance Counselor for more info!</u>

### ONTARIO COLLEGES INFORMATION



If you have never applied through ontariocolleges.ca before, click the "Create an Account" button to get started. NO PIN NEEDED!

- Your ontariocolleges.ca account allows you to
- Apply to any of **Ontario's 26 public colleges**
- Review and update your college application
- Instructions on how to apply to Ontario Colleges Applying
- View and accept offers of admission
- <u>www.ocas.ca</u> (site associated with ontariocolleges.ca)
- Resources/promotional materials video how to apply

#### INFORMATION BEFORE YOU APPLY:

- •The **application processing fee** is \$95.00 (non-refundable).
- •An application allows you up to 5 program choices (no more than 3 at any one college).
- •All program choices must start within the same academic year (August-July).
- •There may be additional fees to request transcripts.
- •Your username is permanent.
- •Your password must be between 8 and 14 characters in length.
- •Use a valid email address.
- •DO NOT create more than one account.

•The application works best in: - Internet Explorer 9,10, 11, Firefox latest version, Chrome latest version, Safari 7 + & IOS 7+

#### HOW TO APPLY:

•Log in to your account.



- •Fill in your personal information and educational history.
- •Add your program choices.
- •Pay the application processing fee

•Log back in to verify your transcript information, or to <u>make changes or updates</u> <u>to your application</u>. (Changing your program choices after February 1 may affect your chances of receiving an offer, as applications will be considered first-come, first-served.)

•Log back in after February 1 to view and <u>confirm offers of admission</u>.

#### IMPORTANT DATES:

•October: Applications become available for programs starting the following fall.

•February 1: Equal Consideration Date – apply to highly competitive programs on or before this date.

- •February 1: Colleges may begin sending offers of admission after this date.
- •May 1: Deadline to confirm offers (colleges may extend offers after this date).
- •Mid-June: Tuition deposit payment due. Each college sets their own deadline.

Check HT WEBSITE for details:

HT Website → Student Services → College Information

#### ONTARIO UNIVERSITY INFORMATION (OUAC) The 101 Application:

- You are taking courses during the day at an Ontario high school (this includes students returning for second semester and graduated students returning to upgrade 1 or more courses).
- You have not, at some point, been out of high school for more than 7 consecutive months.
- You will have received or expect to receive your Ontario Secondary School Diploma (OSSD) with **six 4U/M courses** at the end of the current year.
- You have not attended a postsecondary institution (college/university/career college).
- You are applying to the first year of an undergraduate degree program or diploma program at an Ontario university.
- You are under 21 years of age.



### INFORMATION / SUMMARY OF FEES



- You will receive your **Application Access Code Letter** from your Counselor TODAY! This letter contains the access codes you need to begin the application.
- Your access codes should not be shared with anyone!
- The OUAC cannot provide access codes over the telephone or email.
- Deadline = Completed applications to the OUAC are due JAN. 16, 2019 BEFORE MIDNIGHT!

Fees: Basic Application Fee: \$150 = 3 University / Program Choices
Additional Choice Fee: \$50 / Choice
\* You will be charged a fee of \$50 if you submit, pay and THEN change your choices. \*

Note: You may apply to as many Universities / programs as you wish - HOWEVER - you can only apply to a MAX of 3 programs PER UNIVERSITY (including affiliates)

### RESEARCH & GATHER IMPORTANT INFO:

- Check out University publications / websites
- Visit Open Houses
- Take school tours




- Visit e-INFO and the 101 Application to browse programs online.
  - Record your program choices and their OUAC codes.
  - Be sure you are aware of Admission Requirements and program specific deadlines.
- Review the 101 Application Guide
- Grade 12 Exit Plans with Guidance Counsellors (in process)
- Narrow down selections by talking to your support team (family, counsellor) Remember everyone is on their OWN PATH!

#### HOW TO APPLY:



- Use the information in your Access Code Letter to log in to your online application. NOTE: The FIRST time you log in, you must change your temporary PIN to a personal password. Use your password (instead of your PIN) the next time you log on.
- Complete ALL the sections of the application.
- Review your program selections before clicking "I Verify and Agree"
- Submit your application, with payment, well before the 101 Application Deadline and any University Program specific deadlines.
- Record the **OUAC Reference Number** you receive and keep it in a safe place. You will need this number for future access.

#### IMPORTANT DATES!!



- November 2019 PINS are given to students
  - Make an appt with your counselor if you are unsure / overwhelmed with the process!
- January 15th, 2020 DEADLINE to submit your completed application
  - The initial application includes all final grades from completed Grade 11 and 12 courses and a list of all current year courses in progress
- Feb. 28, 2020 Semester 1 Mark Transmission
- May 5, 2020 Semester 2 Mid Term Mark Transmission
- May 27, 2020 the LATEST date applicants will hear from Universities
- June 1, 2020 The deadline to accept offer / submit payment

#### AFTER APPLYING:

• After 1 business day, log in to your online app to verify the details. Review and make any necessary changes.



- Ensure spam filters are set to accept email from OUAC and the Universities you applied to. E-MAIL is the PRIMARY mode of communication for both.
- The Universities will acknowledge that they have received your application.
- After you receive your report card (Final Semester 1, Mid-Term Semester 2) Verify that your grades are accurate on the OUAC website.
- Expect to receive either an offer or refusal by the end of May.
   \*\* NOTE: Acceptance is ALWAYS based on FINAL Sem 2 Marks \*\*

# REMEMBER: WE ARE HERE FOR YOU! COME AND SEE US!





#### Join the Google Classroom for Grads!!

Important Info regarding Graduation will be posted throughout the year

## PLEASE GO TO THE ATRIUM TO GET YOUR OUAC PIN!!